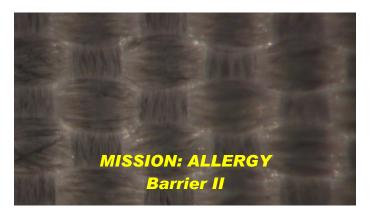
ALLERGEN-BARRIER ENCASINGS FABRIC COMPARISON

These microscope photographs were taken under identical magnification (80X) and lighting, illuminated from below to reveal the spaces between the weave.




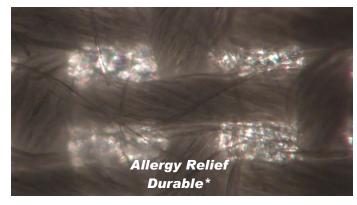




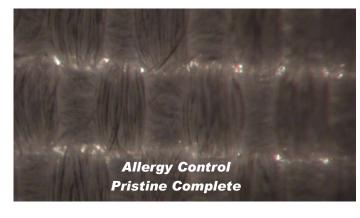










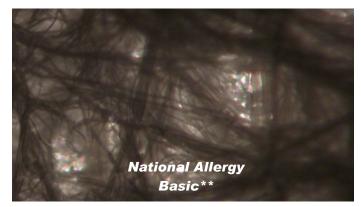


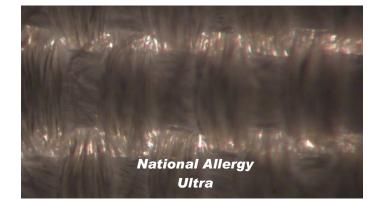


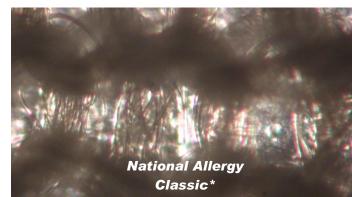












^{*}a laminated urethane membrane is present beneath the fabric

^{**} fabric is a non-woven fabric